Series 9

Miniature High Speed and Pressure Liquid Dispense Valve

2-Way and 3-Way Solenoid Valve



Series 9 solenoid valves offer outstanding precision control in liquid analysis. Combining high speed, ultra low leak rate, high flow, high pressure and high temperature capability in a small size. This rugged valve operates with extreme repeatability and is constructed of non-corroding, passivated stainless steel. Series 9 coils are rated for continuous duty and are potted to exclude the environment.

Typical Applications

- Process Analysis of Liquids
- High Pressure Liquid Control
- Radioactive Liquids in Medical Imaging
- Cooling Circuits

Features

- Smallest footprint and highest performance in its class
- High speed response times of less than 6 ms
- 100% tested to leak-tight 1 x 10⁻⁷ cc/sec/atm Helium
- Pressures up to 1250 psi (86.2 bar)
- 100% duty cycle in environmental temperatures of up to 221°F (105°C)
- Available with a variety of fittings, orifices, seals, and voltages to match your application
- RoHS compliant



Product Specifications

Physical Properties

Valve Type:

Inert Non-Isolation Valve

Valve Configuration:

2-Way Normally Closed or 3-Way

Media:

Liquids

(also capable of handling gasses, for details see the Series 9 Gas datasheet)

Operating Environment:

40 to 221°F (4 to 105°C)

Dimensions:

See pages 4, 5, 6 & 7

Porting (Orifice Dependent):

A-LOK® 1/4 - 28 FNPT

compression fittings, VacuSeal

Weight:

3.1 oz (87.9 g)

[3-Way, 1/8" NPT Body Option]

Internal Volume (µL):

342.7 to 540.6

(Contact factory for details)

Electrical

Voltage (VDC): 12 24 Power (Watts): 12 12 Current (mA): 1000 500 Resistance (Ohm): 12 48

 $(\Omega \pm 5\% @ 70^{\circ}F, 21^{\circ}C)$

Connections:

12" Lead Wires Standard 24 AWG, PTFE Insulated

(Custom connectors are available)

Wetted Materials*

Seals:

FKM or FKM & Vespel

Body:

316 Stainless Steel

All Others:

PTFE, Stainless Steel, FKM

* See Chemical Compatibility Page Consult factory for other options

Performance Characteristics

Orifice Diameters/ **Operating Pressure:**

0.030" (0.76 mm) /

1x10-5 Torr -1250 psig (86.2 bar)

0.060" (1.52 mm) /

1x10-5 Torr - 250 psig (17.2 bar)

0.116" (2.95 mm) /

1x10-5 Torr - 100 psig (6.9 bar)

Proof Pressure:

1.5X rated pressure

Response Time:

<5 ms 0.030" (0.76 mm)

<5 ms 0.060" (1.52 mm)

<6 ms 0.116" (2.95 mm)

Leak Rate:

1 x 10⁻⁷ cc/sec/atm Helium

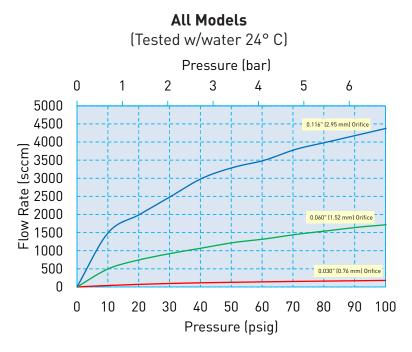
Recommended Filtration:

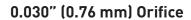
40 µm max

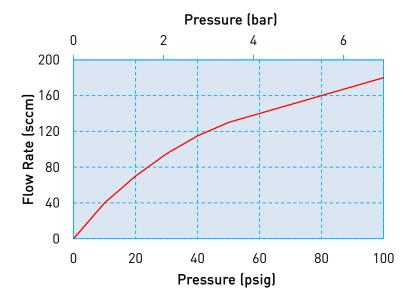


Series 9 Miniature High Speed and Pressure Liquid Dispense Valve

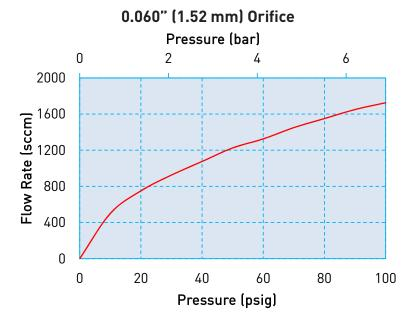
Typical Flow Curve



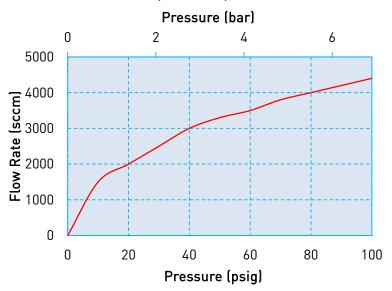




Series 9 Miniature High Speed and Pressure Liquid Dispense Valve

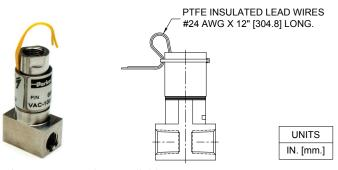


0.116" (2.95 mm) Orifice



Electrical Interface

Coil Type: Wire leads

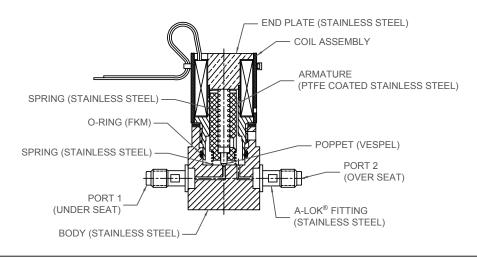


Custom connections available upon request

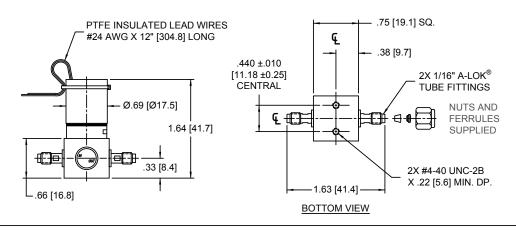


Mechanical Integration

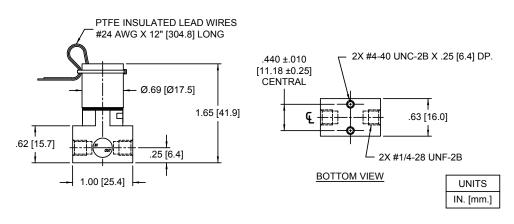
Series 9: 2-Way Cross-Section Wetted Material and Dimensions



2-WAY, 0.030" [0.76 mm] ORIFICE, 1/16" [1.6 mm] A-LOK®



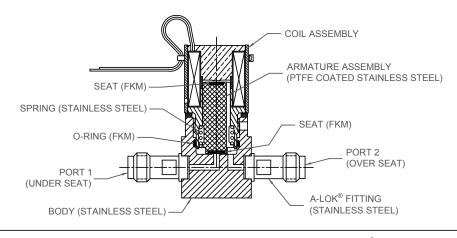
2-WAY, 0.030" [0.76 mm] ORIFICE, 1/4-28 UNF-2B



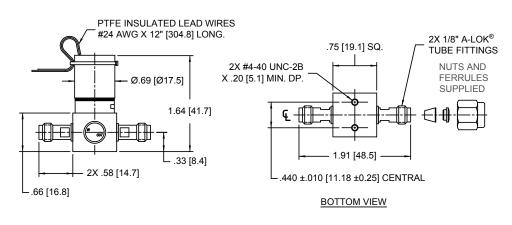


Mechanical Integration

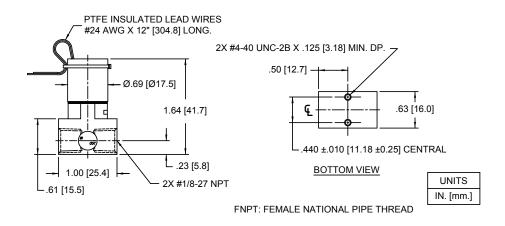
Series 9: 2-Way Cross-Section
Wetted Material and Dimensions



2-WAY, 0.060" [1.52 mm] ORIFICE, 1/8" [3.18 mm] A-LOK®



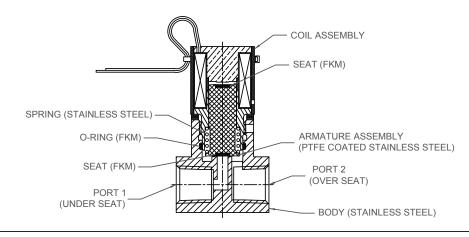
2-WAY, 0.060" [1.52 mm] ORIFICE, 1/8" [3.18 mm] FNPT



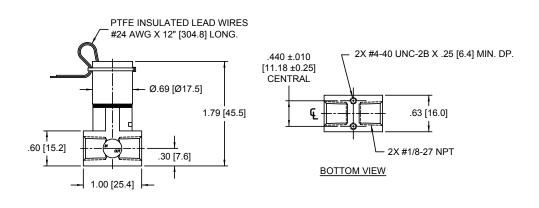


Mechanical Integration

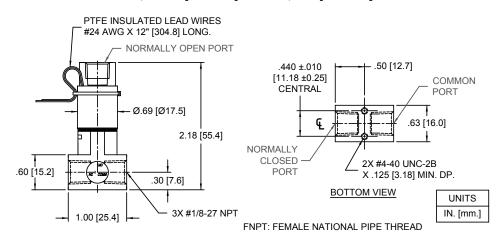
Series 9: 2-Way Cross-Section Wetted Material and Dimensions



2-WAY, 0.116" [2.95 mm] ORIFICE, 1/8" [3.18 mm] FNPT



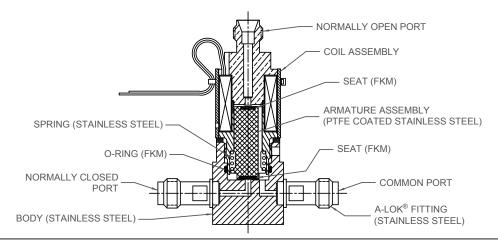
3-WAY, 0.116" [2.95 mm] ORIFICE, 1/8" [3.18 mm] FNPT



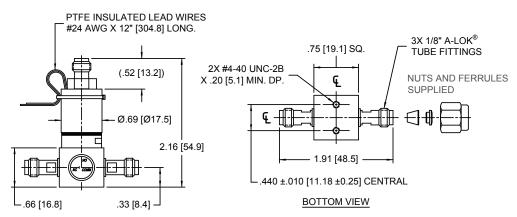


Mechanical Integration

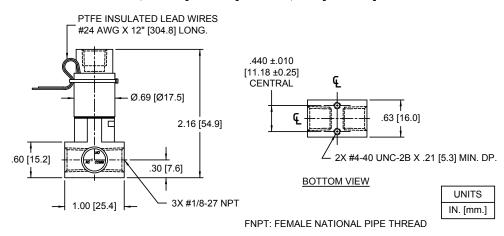
Series 9: 3-Way Cross-Section Wetted Material and Dimensions



3-WAY, 0.060" [1.52 mm] ORIFICE, 1/8" [3.18 mm] A-LOK®



3-WAY, 0.060" [1.52 mm] ORIFICE, 1/8" [3.18 mm] FNPT





ANSI Symbols

Pressure

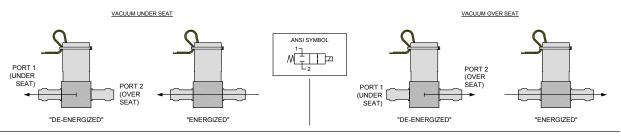
2-WAY (1/8" A-LOK® FITTINGS SHOWN) PRESSURE UNDER SEAT ANSI SYMBOL UNDER (OVER SEAT) "DE-ENERGIZED" PORT 2 UNDER SEAT) "DE-ENERGIZED" PORT 2 "ENERGIZED" "ENERGIZED" "ENERGIZED" "ENERGIZED"

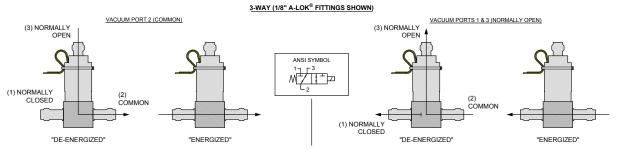
3.WAY (1/8" A-LOK® FITTINGS SHOWN) PRESSURE PORT 2 (COMMON) ANSI SYMBOL OPEN (1) NORMALLY "DE-ENERGIZED" "ENERGIZED" PRESSURE PORTS 1 & 3 (NORMALLY OPEN) (3) NORMALLY OPEN (2) (1) NORMALLY CLOSED "DE-ENERGIZED" "ENERGIZED" "ENERGIZED" "ENERGIZED" "ENERGIZED" "ENERGIZED" "ENERGIZED"

ANSI Symbols

Vacuum

2-WAY (1/8" A-LOK® FITTINGS SHOWN)





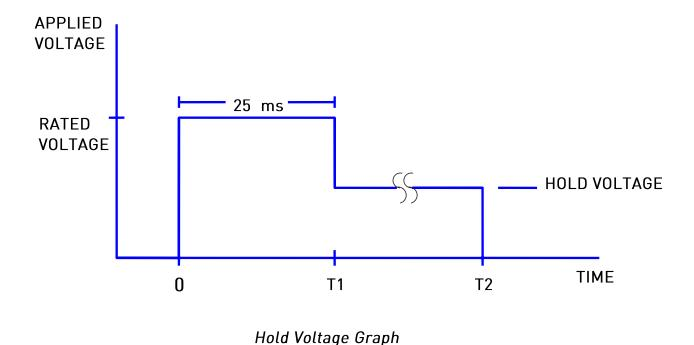


Hit and Hold Specifications (12-Watt coils):

Hit and Hold is a method for driving valves that can be used to reduce power consumption and heat generation while maintaining valve performance specifications. The valve is "hit" with the full rated voltage for some time period to open it (T1 in the graph) and then "held" open with substantially reduced voltage until the desired pulse length is reached (T2 in the graph). The following table shows the possible holding voltages and power consumption for our standard 12 and 24VDC solenoids.

	3-w	ay	2-way		
Rated Voltage (volts)	Hold Voltage	Hold Power	Hold Voltage	Hold Power	
24	12 volts	3 watts	5 volts	0.52 watts	
12	6 volts	3 watts	5 volts	2.1 watts	

Note: Other voltages available



Series 9 Miniature High Speed and Pressure Liquid Dispense Valve **Chemical Compatibility Chart***

	Seal Options				Other Wetted Materials	
Chemical	FKM and Vespel		or	FKM	PTFE	Stainless Steel
DI Water	1	2		1	1	1
Methanol	4	1		4	1	1
Isopropanol	1	2		1	1	1
Ethanol	3	1		3	1	1
Acetonitrile	4	1		4	1	1
Tetrahydrofuran	4	3		4	1	1
Toluene	2	1		2	1	1
Organic Acids - Dilute	1	1		1	1	1
Non Organic Acids - Dilute	1	1		1	1	1
Bases - Dilute	1	1		1	1	1
Saline	1	1		1	1	1
Bleach 12%	1	4		1	1	2
Sodium Hydroxide 20%	2	4		2	1	1

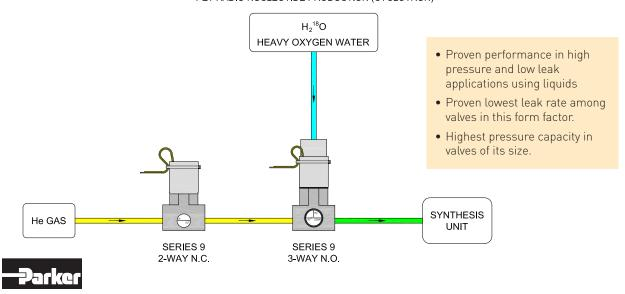
^{*}The above is an Abbreviated Chemical Compatibility Chart. Please consult factory for a complete list.

	COMPATIBILITY LEGEND					
1	EXCELLENT	Minimal or no effect				
2	GOOD	Possible swelling and/or loss of physical properties				
3	DOUBTFUL	Moderate or severe swelling and loss of physical properties				
4	NOT RECOMMENDED	Severe effect and should not be considered				

Typical Flow Diagram

Typical Sample Control for Mass Spec

PET RADIO NUCLEOTIDE PRODUCTION (CYCLOTRON)



Ordering Information

Orifice Size	Seal Material	Pressure	Valve Type	Voltage	Porting	Part Number
0.030" (0.76 mm)				12V	1/16"(1.6mm) A-Lok®	009-0100-900
	Vespel, FKM	Vac-1250 psig (86.2 bar)	2-Way NC	24V	1/16"(1.6mm) A-Lok®	009-0172-900
				24V	1/4"(6.4mm)-28	009-0272-900

Orifice Size	Seal Material	Pressure	Valve Type	Voltage	Porting	Part Number
0.060" (1.52 mm)		Vac 050 pair (17.0 hav)	2-Wav NC	24V	1/8"(3.2mm) A-Lok®	009-0270-900
		Vac-250 psig (17.2 bar)	2-vvay NO	24V	1/8"(3.2mm) FNPT	009-0631-900
	FKM			12V	1/8"(3.2mm)FNPT	091-0094-900
		Vac-100psig (6.89 bar)	3-Way	24V	1/8"(3.2mm)A-Lok®	009-0269-900
				24V	1/8"(3.2mm)FNPT	009-0933-900

Orifice Size	Seal Material	Pressure	Valve Type	Voltage	Porting	Part Number
0.116" (2.95 mm)			2-Way NC	24V	1/8"(3.2mm)FNPT	009-0089-900
	FKM	Vac-100 psig (6.89 bar)	3-Way 12V 1/8"(3.2r	1/8"(3.2mm) FNPT	009-0207-900	
			3-vvay	24V	1/8"(3.2mm) FNPT	009-0143-900

NOTE: In order to provide the best possible solution for your application, please provide the following requirements when contacting Applications Engineering:



- Media, Inlet & Outlet Pressures
- Minimum Required Flow Rate
- System Supply Voltage
- Media
- Ambient Temperature Range

Please click on the Order On-line button (or go to www.parker.com/precisionfluidics/s9) to configure your Series 9 Miniature High Speed and Pressure Liquid Dispense Valve. For more detailed information, visit us on the Web, or call 603-595-1500.



NOTES

